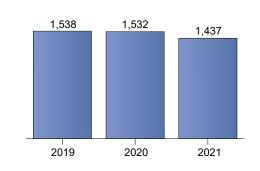
Academic Summary by Fiscal Year Accounting

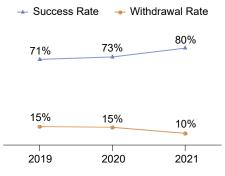
257 253 243 2020 2021 2019 * Annualized FTE is credit hours enrolled / 30.

Total Annualized FTE*

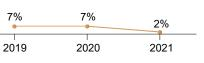





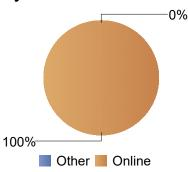
Success and Withdrawal Rates

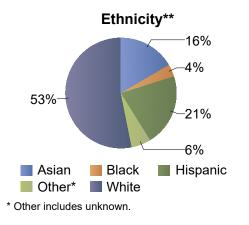


Sections Offered 123 123 113 2019 2020 2021 Fill and Cancellation Rates 🔺 Fill Rate Cancelation Rate 86% 79% 76% 7% 7%

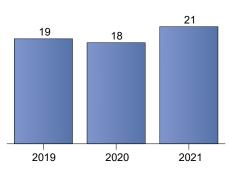


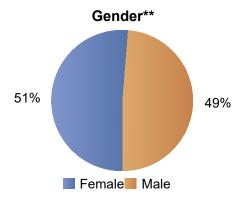






Dual Credit Annualized FTE





Grade Distribution** 10% 0% 0% 42% 7% 3% 13% 25% A В C D F

W

NP

Certificates

Ρ

Credentials Awarded 2019 2020 2021 179 173 129 14 13 11

Degrees

