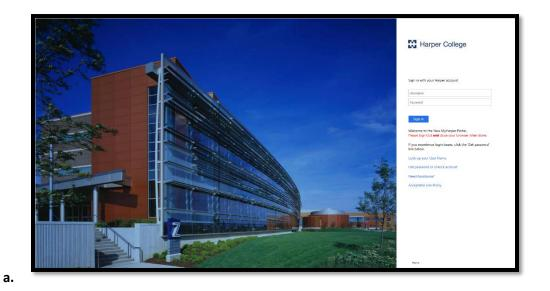


Access & Disability Services

1200 West Algonquin Road, Room I-103 Palatine, Illinois 60067-7398 847.925.6266, 224.836.5048 vp 847.925.6267 fax

AIM: HOW TO MAKE ALTERNATE FORMAT BOOK REQUESTS FOR STUDENTS

1. Log into AIM through your student portal



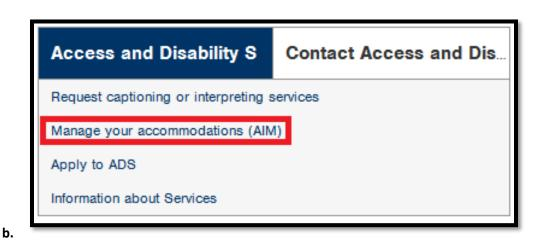
2. Click on Academic Success



3. In the Access and Disability box, click on Manage your Accommodations (AIM)

Student Portal Students Academic Succe						Bearch MyHarper Portal
LIBRA	TUTORING CENTER	WRITING CENTER S	UCCESS SERVICES	DEVELOPMENTAL MATH	COMPUTER LAB	
Library Resources	Contact the Library	ASC Resources	Contact A	sc	Access and Disabili	ty S Contact Access and D
Library Catalog		Academic Support Center 8	chedules - Fall 2017		Request captioning or inter	preting services
Library Databases		Supplemental Instruction S	ession Calendar - Fall 20	017	Manage your accommodati	ons (AIM)
Your Library Account		Writing Center online Subm	ission Form		Apply to ADS	
Course Reserves					Information about Services	
		English as a Secon	d Language (ESL)		
		Schedule your ESL testing	appointment			
		Schedule your ESL advisin	g appointment			

a.



4. Select the courses you would like accommodations for by checking the box next to the course name and follow the steps on the screen

Select Accommodations for Your	Class
Important Note	
	urg to display in the system after you have registered for your courses. If you do not see the list below 48 hours after registering, please contact Access and Disability Services.
2. Your courses might not display	below if you are part of the course waiting list.
 If you are unable to select the for accommodation for that commodation 	ne checkbox from the list of courses below, that means you have submitted your request urse.
 If you wish to modify your ac and select either modify request 	commodation request (change, cancel a request) scroll down until your course is displayed st or cancel request.
]	Step 1: Select Class(es)
	Spring 2017 - NET 122.W01 - INTERNET PROTOCOLS (CRN: 60050)
	[Requested] Spring 2017 - WEB 170.W01 - WEB GRAPHICS/PROTOTYPING (CRN: 64115)
	[Requested] Spring 2017 - WEB 200.W01 - WEB SCRIPTING FOUNDATIONS (CRN: 65249)
	[Requested] Fall 2016 - CAS 175.W80 - DESKTOP PUBLISHING SOFTWARE (CRN: 36209)
	[Requested] Fall 2016 - NET 105.W01 - IT FUNDAMENTALS (CRN: 33174)

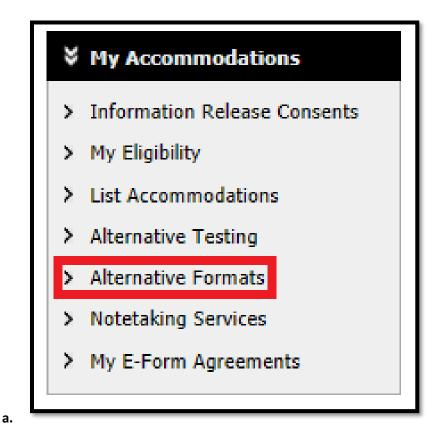
a.

By submitting the form, I am requesting academic accommodations or other services as an individual with a disability; as defined by Federal law. Accommodations and services are provided in accord with Section 504 of the Rehabilitation Act of 1973 and the Americans with Disabilities Act of 1990; as respectively amended.
Student Responsibilities: • It is the student's responsibility to request an accommodation and to follow the processes and procedures of Access & Disability Services and Harper College.
 Students must request accommodations in a timely manner and they must participate in the process for utilizing the accommodation. Students who do not request accommodations or participate in the process may not be entitled to use the accommodations.
 Students may choose not to use an approved accommodation at any time. When a student chooses not to use an accommodation, Access & Disability Services and Harper College are under no obligation to ensure that the accommodation is provided to the student.
• Students may choose to request, obtain, or implement an approved accommodation at any point in the semester.
•Students are responsible for providing a copy of their approved Accommodation Plan to Instructors, requesting to use any approved accommodations, and providing necessary forms in a timely manner.
Students are responsible for communicating to Access & Disability Services staff any concerns or problems with use or access to an approved accommodation.
Harper College Responsibilities: • Harper College, through Access & Disability Services, will provide reasonable accommodations to students, employees, and visitors in accord with applicable Federal, State, and local laws.
 Use of approved accommodations is not retroactive, and will become ensured at the point in time the student provides a copy of the approved Accommodation Plan to their Instructor for classes; or to the appropriate College official for other non-class services and programs offered by Harper College.
Harper College will maintain a process by which disability-based discrimination complaints will be addressed.
Step 2 - Continue to Customize Your Accommodations

b.

c. Online web courses will come up as an error, ignore that

6. Under "My Accommodations", select "Alternative Formats"



7. For each course, go through and select accommodation. Make sure to select the accommodation related to alt format: E-Text



8. After you select the accommodations for all courses of your choosing, scroll down and click "Submit Your Accommodation Requests"



9. You should then see the following dialogue on your screen:

	SYSTEM UPDATE IS SUCCESSFUL
	The system has successfully processed your request.
a.	

- **10.** ADS will see your accommodation requests and then they will contact the student with available information for e-text books via email.
- **11.** Under Reading Material Title, type in the course name and section number (e.g., BIO 101.003)

Select Class*:	BIO 101.003
Reading Material Title:	
ISBN:	If this information is available, please enter without dashes and it has to be 10-digit or 13-digit ISBN.
Publisher:	
Author:	
Edition:	
Note:	Title: Essentials of Biology 4th edition Publisher: McGraw-Hill Education ISBN: 0078024226

12. In the Notes section, type in the following information:

- **a.** The book title and edition
- b. Publisher Name
- c. ISBN

a.

13. Click Submit Request

