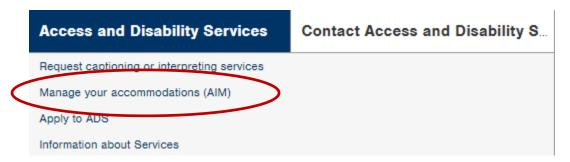
HOW TO REQUEST ACCOMMODATIONS IN AIM

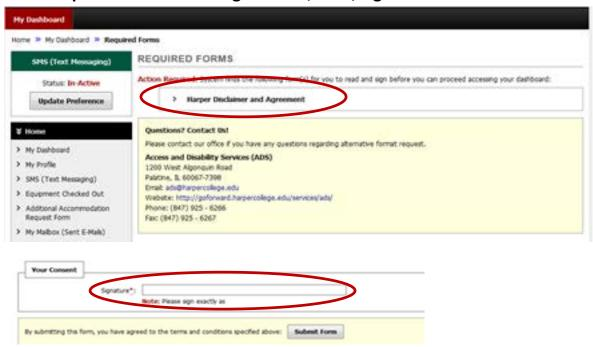
1. Click Academic Success



2. Click Manage Your Accommodations (AIM)

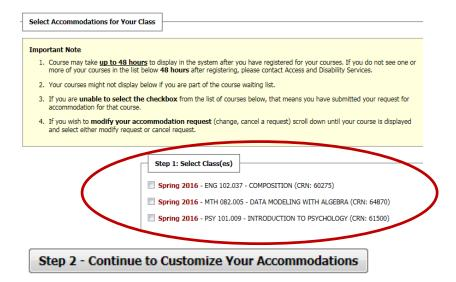


3. Click Harper Disclaimer and Agreement, read, sign and submit

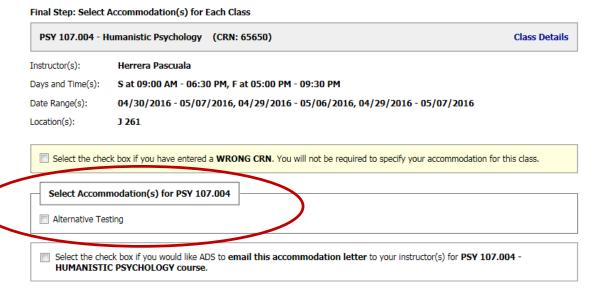


HOW TO REQUEST ACCOMMODATIONS IN AIM

4. Select classes you want to request accommodations for



5. Customize the accommodations for each class



- 6. Access and Disability Services will send emails to instructors prior to semester with your requested accommodations.
- 7. New for each semester requests for quizzes, tests and exams (see alternative testing tab) are now done online. These requests must be made 7 business days prior to your test.