HARPER COLLEGE 1988 - 1989



Profile



BT 13:8

William Rainey Harper College



William Rainey Harper College 1200 West Algonquin Road Palatine, IL 60067 (312) 397-3000

Dear Members of the Harper Community:

As a member of the Harper district, you may wish to learn more about the College and the Illinois community college system. The *Profile* is designed to acquaint you with Harper College, legally known as District 512. Harper is a major educational, cultural and social resource in the northwest area.

The student population is served by 192 faculty, 89 professional/technical, 272 classified, 81 custodial and maintenance, and 33 administrative staff. A part-time faculty of 600 supplements our teaching staff. The College is governed by a Board of Trustees composed of seven members elected by the community and a student trustee elected by the students. Everyone at Harper is committed to providing quality instruction and services that respond to the needs of the residents of the district.

We hope that this booklet will give you a good overview and that you will take advantage of the resources that Harper College provides.

Sincerely,

Paul N. Thompson

President

Profile of Harper College 1988-89

- I. State Community College System
- II. Maps
- III. Academic Programs
- IV. Students
- V. College Finances
- VI. Structure and Staff
- VII. Services and Facilities
- VIII. Auxiliary Organizations

Harper Highlights

- William Rainey Harper College was founded on March 27, 1965.
- The College is named after Dr. William Rainey Harper, first president of the University of Chicago and known as the father of the two-year college.
- The College is governed by an elected board of trustees composed of seven members and a student trustee elected by the students.
- The College encompasses 23 communities with an area of about 200 square miles and a population of 469,000.
- The campus in Palatine has 15 buildings on a total area of 200 acres.
- The operating tax rate is 30 cents per \$100 of assessed valuation.
- The tuition rate is \$30.00 per credit hour, effective with spring semester, 1989.
- Fall enrollment is approximately 22,600 students.
- Approximately 32 percent of the annual high school graduates in the district attend Harper.
- More than 300,000 students have attended Harper since it was founded.
- Approximately 93 percent of the College faculty hold postgraduate degrees.
- The Harper College Learning Resources Center has 130,000 volumes including microforms and reprints, and about 800 periodical titles. The media collection of 120,000 items consists of videotapes, films, audiotapes, slides, filmstrips and other formats. Through on-line searching of a national data base, the LRC has access to academic institutions nationwide, as well as to those in Illinois.
- The College operates four extension centers in Barrington, Mount Prospect, Prospect Heights and Schaumburg.
- The College offers over 50 academic scholarships each year covering tuition and fees, each valued at \$850
 per year, as well as various financial grants sponsored by individuals, organizations and companies in the
 area.

Introduction

William Rainey Harper College is a two-year public community college founded in 1965. The College offers the associate in arts and associate in science degrees and an associate in applied science degree in 60 career areas. In addition, there are more than 15 one-year certificate programs which prepare men and women of all ages for immediate employment. There are numerous other programs and services such as continuing education, the CAD/CAM Center, business management seminars, cultural affairs, women's studies, support services for hearing impaired students, and community counseling services.

The spirit of Harper College is reflected in its name. William Rainey Harper was a scholar, teacher, writer and administrator who devoted his life to the pursuit of excellence in education. As the first president of the University of Chicago, Dr. Harper initiated programs to bring education into the community for those who could not become resident students at a university. This concept was the basis for the establishment of the community college system in the United States and the eventual founding of William Rainey Harper College.

In 1967, Harper College opened with an enrollment of about 1,700 students. Today the College's enrollment stands at approximately 22,600 students of all ages participating in degree credit, continuing education, and extension courses at the Harper campus or at other locations throughout the district.

Harper College makes available degree credit and credit free offerings at many off-campus locations, including high schools, hospitals and public libraries.

The College's records contain more than 300,000 student records dating back to 1967 when the first classes were held. Many more area residents have come to the campus to attend forums, concerts, and cultural and athletic events.

For the many residents in the College community, Harper provides the opportunity for developing a career, completing the first two years of a bachelor's degree, learning new skills, retooling for career advancement or change, enriching the quality of one's life, or simply enjoying the discovery of new knowledge. In meeting the varied and changing educational needs of district residents, Harper College continues to be a dynamic institution, a community college in the truest sense of the term.

Mission Statement

The mission of William Rainey Harper College, as part of the system of public community colleges in Illinois, is to provide to District No. 512 residents a comprehensive postsecondary education which includes transfer, career, and continuing education programs. In addition to fulfilling this primary mission, Harper College also offers specialized programs and services in cooperation with local school districts, area business and industry, and other community colleges. The educational and cultural opportunities offered to students and community residents are developed and enhanced within the Harper College philosophy of academic excellence, service to the community, and innovative educational leadership.

Programs developed to meet the needs of the community are offered at reasonable cost to students, district taxpayers, and the State of Illinois. The ultimate goal of Harper College is to provide an educational environment that allows the individual the maximum opportunity to develop through successful learning experiences.

Board of Trustees (1988-89)

Barbara Barton, Chairman Michael Miller, Vice Chairman Molly F. Norwood, Secretary John E. Coste Kris Howard Lawrence Moats Susanna Orzech Laura Jacobson Palatine
Arlington Heights
Rolling Meadows
Schaumburg
Inverness
Inverness
Barrington Hills
Schaumburg

State Community College System

Illinois Community Colleges*

The System

Although the first public junior college in Illinois was established in Joliet in 1901, the Illinois Public Junior College Act was not passed until 1965. The Act was an outgrowth of the 1964 Master Plan published by the Illinois Board of Higher Education. This legislation, with subsequent amendments, is the basis for the present system of public community college districts in Illinois.

There are currently 39 public community college districts comprised of 50 colleges and five branches. Of those 39 districts, 37 have locally elected boards of trustees, one (Chicago) has a locally appointed board of trustees, and one (East St. Louis) has a local board of trustees appointed by the Governor. Thirty-six of the districts have a single college. Three districts are multi-college, with Chicago having nine colleges, Illinois Eastern having four colleges, and Black Hawk having two colleges. With the exception of State Community College of East St. Louis, each district has tax levy authority to provide local support for district operations.

The Mission and Scope

Community colleges have excellence as their principle focus in satisfying the educational needs of the individuals and communities they serve.

Focusing on individual needs requires extensive student and instructional support services designed to analyze individual levels of educational attainment and then to respond with appropriate counseling, placement, and other types of special instructional assistance.

Focusing on community needs requires extensive cooperation with community agencies, organizations, businesses, industries, and educational institutions to identify the needs and address them in a manner which is both educationally and economically sound.

Once educational needs are identified, community colleges provide a broad range of educational programs and services to address them.

Accordingly, the following community college missions, together with their respective scopes which further delineate such missions, are identified.

- Provide Liberal Arts and Sciences Programs: Such programs shall be provided either to prepare students
 for transfer to four-year colleges and universities or to meet the personal educational goals of individuals
 throughout their lifetimes.
- Provide Occupational Programs: Such programs shall be vocational, technical, and semi-technical in nature and shall be for the purpose of providing job training, retraining, and/or upgrading of skills to meet both current and emerging local, regional, and state manpower needs.
- Provide Preparatory, Developmental, and Remedial Programs: Such programs shall include adult basic education, general education development, English as a second language, and any other instruction designed to prepare students for successful experiences in postsecondary education.
- Provide Public Service Programs: Such programs shall include community education activities of an instructional nature such as non-credit adult continuing education and hobby/leisure time activities and community service activities which may include workshops, seminars, forums, and enrichment activities.

^{*}Reprinted from General Information published by the Illinois Community College Board.

The Illinois Community College Board

The Illinois Community College Board consists of nine members appointed by the Governor and one student member selected by the recognized Student Advisory Committee. Board members are appointed at large for six-year terms. The Chairman of the Board is selected by the Governor. The statutory responsibilities of the Board are planning and coordinating the programs and activities of the public community colleges. All colleges are governed by local boards of trustees.

Illinois Public Community Colleges

College	District	Address	Telephone
Belleville Area College Joseph Cipfl, President	522	2500 Carlyle Road Belleville, IL 62221-5899	618/235-2700
Black Hawk College Herbert Lyon, Chancellor	503	6600 34th Avenue Moline, IL 61265-5899	309/796-1311
Black Hawk College-Quad Cities Charles Laws, President		6600 34th Avenue Moline, IL 61265-5899	309/796-1311
Black Hawk College-East Charles Warthen, President		Routes 34 and 78, P.O. Box 489 Kewanee, IL 61443-0489	309/852-5671
City Colleges of Chicago Nelvia Brady, Interim Chancellor	508	226 West Jackson Blvd. Chicago, IL 60606-6998	312/855-3023
Chicago City-Wide College Mark Warden, President		226 West Jackson Blvd. Chicago, IL 60606-6998	312/641-2595
Daley College William Conway, President		7500 South Pulaski Road Chicago, IL 60652-1299	312/735-3000
Kennedy-King College Harold Pates, President		6800 South Wentworth Avenue Chicago, IL 60621-3799	312/962-3200
Malcolm X College Della Burt, Acting President		1900 West Van Buren Street Chicago, IL 60612-3197	312/942-3000
Olive-Harvey College Homer Franklin, President		10001 South Woodlawn Avenue Chicago, IL 60628-1696	312/568-3700
Truman College Wallace Appelson, President		1145 West Wilson Avenue Chicago, IL 60640-5691	312/878-1700
Washington College Bernice Miller, President		30 East Lake Street Chicago, IL 60601-2495	312/781-9430
Wright College Raymond LeFevour, President		3400 North Austin Avenue Chicago, IL 60634-4276	312/777-7900
Danville Area Community College Wilbur Dickson, Interim President	507	2000 East Main Street Danville, IL 61832-5199	217/443-1811
College of DuPage Harold McAninch, President	502	22nd & Lambert Glen Ellyn, IL 60137-6599	312/858-2800
Elgin Community College Paul Heath, President	509	1700 Spartan Drive Elgin, IL 60120-7193	312/697-1000

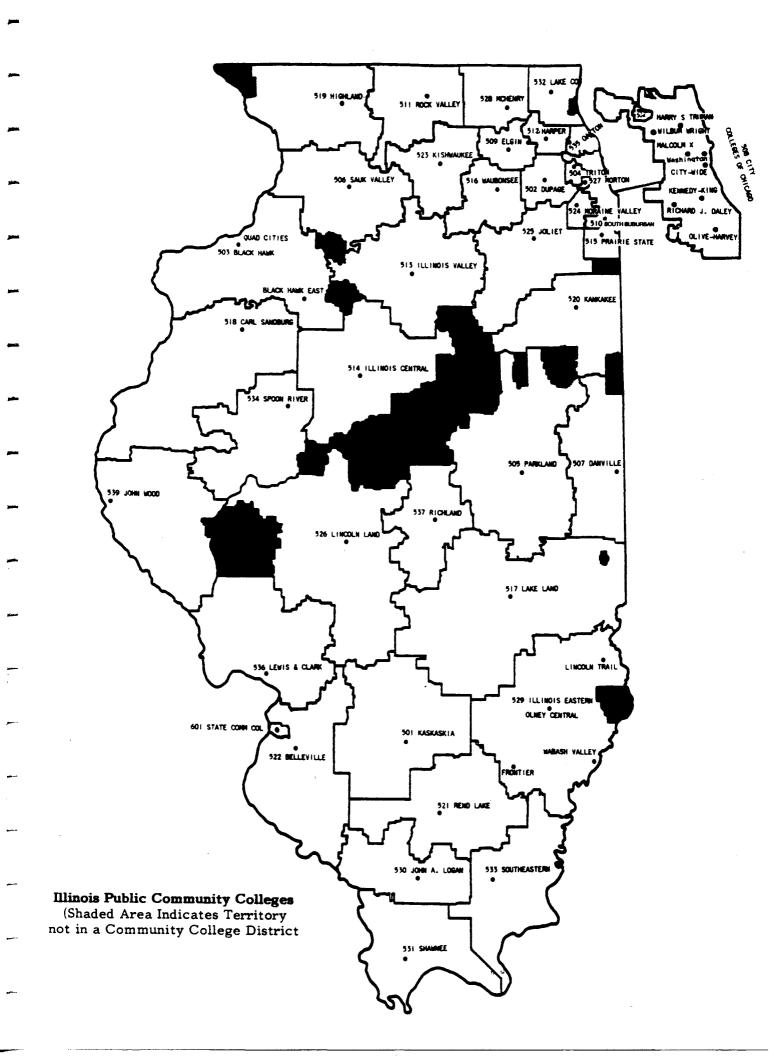
Illinois Public Community Colleges (continued)

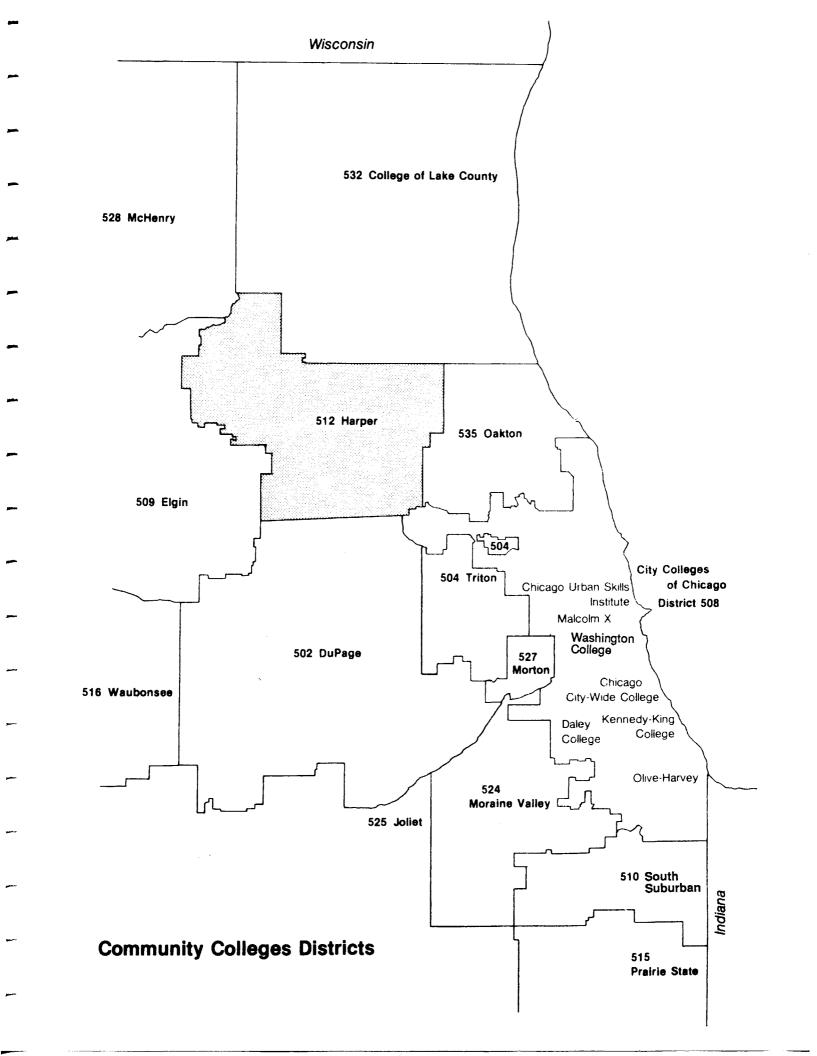
College	District	Address	Telephone
William Rainey Harper College Paul Thompson, President	512	1200 West Algonquin Road Palatine, IL 60067-7398	312/397-3000
Highland Community College Joseph Piland, President	519	Pearl City Road Freeport, IL 61032-9341	815/235-6121
Illinois Central College Leon Perley, President	514	Route 24 East Peoria, IL 61635-0001	309/694-5011
Illinois Eastern Community Colleges Harry Smith, Chancellor	529	233 East Chestnut Street Olney, IL 62450-2298	618/393-2982
Frontier Community College Richard Mason, President		R.R. 1 Fairfield, IL 62837-9701	618/842-3711
Lincoln Trail College Donald Donney, President		R.R. 3 Robinson, IL 62454-9524	618/544-8657
Olney Central College Stephen Kridelbaugh, Presiden	t	305 North West Street Olney, IL 62450-1099	618/395-4351
Wabash Valley College Harry Benson, President		2200 College Drive Mt. Carmel, IL 62863-2699	618/262-8641
Illinois Valley Community College Alfred Wisgoski, President	513	2578 East 350th Road Oglesby, IL 61348-1099	815/224-2720
Joliet Junior College Raymond Pietak, President	525	1216 Houbolt Avenue Joliet, IL 60436-9352	815/729-9020
Kankakee Community College Larry Huffman, President	520	P.O. Box 888, River Road Kankakee, IL 60901-0888	815/933-0211
Kaskaskia College Raymond Woods, President	501	Rural Route 4, Shattuc Road Centralia, IL 62801-9285	618/532-1981
Kishwaukee College Norman Jenkins, President	523	Hwy 38 and Malta Road Malta, IL 60150-9506	815/825-2086
College of Lake County Daniel LaVista, President	532	19351 West Washington Street Grayslake, IL 60030-9908	312/223-6601
Lake Land College Robert Luther, President	517	South Route 45 Mattoon, IL 61938-9366	217/235-3131
Lewis & Clark Community College J. Neil Admire, President	536	5800 Godfrey Road Godfrey, IL 62035-2466	618/466-3411
Lincoln Land Community College William Law, Jr., President	526	Shepherd Road Springfield, IL 62708	217/786-2200
John A. Logan College Harold O'Neil, President	530	Route 2 Carterville, IL 62918-9599	618/985-3741
McHenry County College Robert Bartlett, President	528	Route 14 & Lucas Road Crystal Lake, IL 60012-2796	815/455-3700

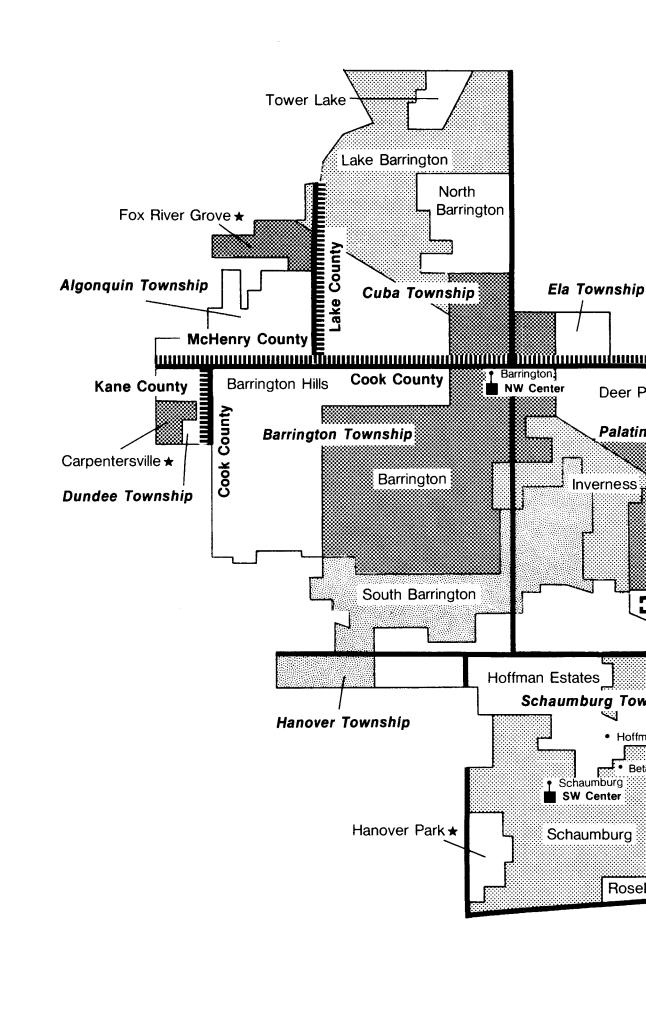
Illinois Public Community Colleges (continued)

	College	District	Address	Telephone
_	Moraine Valley Community College Fred Gaskin, President	524	10900 South 88th Avenue Palos Hills, IL 60465-0937	312/974-4300
_	Morton College Charles Ferro, President	527	3801 South Central Avenue Cicero, IL 60650-4398	312/656-8000
	Oakton Community College Thomas TenHoeve, Jr., President	535	1600 East Golf Road Des Plaines, IL 60016-1258	312/635-1600
<u></u>	Parkland College Paul Magelli, President	505	2400 West Bradley Avenue Champaign, IL 61821-1899	217/351-2200
-	Prairie State College W. Harold Garner, President	515	202 South Halsted Street Chicago Heights, IL 60411-1275	312/756-3110
ملس	Rend Lake College Harry Braun, President	521	Route 1 Ina, IL 62846-9740	618/437-5321
	Richland Community College Howard Brown, President	537	2425 Federal Drive Decatur, IL 62526-2188	217/875-7200
	Rock Valley College Karl Jacobs, President	511	3301 North Mulford Road Rockford, IL 61111-5699	815/654-4250
_	Carl Sandburg College Jack Fuller, President	518	2232 South Lake Storey Road Galesburg, IL 61401-9576	309/344-2518
<u>-4-</u>	Sauk Valley College Richard Behrendt, President	506	Rural Route 5 Dixon, IL 61021-9110	815/288-5511
	Shawnee College Barry Gowin, President	531	Shawnee College Road Ullin, IL 62992-9725	618/634-2242
-	South Suburban College Richard Fonte, President	510	15800 South State Street South Holland, IL 60473-1262	312/596-2000
.	Southeastern Illinois College Harry Abell, President	533	Rural Route 4, Box 510 Harrisburg, IL 62946-9477	618/252-6376
~	Spoon River College Felix Haynes, President	534	Rural Route 1 Canton, IL 61520-9801	309/647-4645
-	State Community College Richard Bonner, President	601	601 James R. Thompson Blvd. East St. Louis, IL 62201-1101	618/274-6666
	Triton College James Catanzero, President	504	2000 Fifth Avenue River Grove, IL 60171-1995	312/456-0300
	Waubonsee Community College John Swalec, President	516	Illinois Route 47 at Harter Road Sugar Grove, IL 60554-9799	312/466-4811
	John Wood Community College Robert Keys, President	539	150 South 48th Street Quincy, IL 63201-9147	217/224-6500

Maps

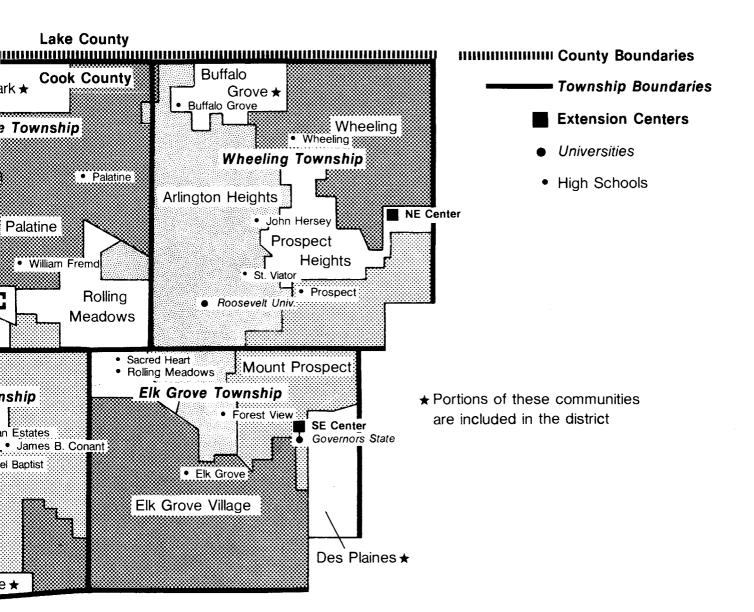






Community College District 512

William Rainey Harper College



Academic Programs

Transfer Programs

Harper College provides programs of study allowing students to complete requirements for the first two years of a baccalaureate degree. Harper defines these programs as transfer programs. Some examples of major fields of study are as follows:

> **Biological Sciences Business Administration** Communications Computer Science Education

Engineering Foreign Languages **Health Education** Liberal Arts Music

Physical Education

Recreation

Science and Mathematics

Social Science

Career Programs

Harper College offers career/vocational programs. The sequence of courses is designed for individuals who desire to pursue a specific curriculum to prepare them for a particular career. Both associate degree and certificate programs are offered except where indicated.

Accounting Aide Accounting Clerk¹ Accounting - Payroli¹ Administrative Assistant¹

Agricultural Business Technology*

Agricultural Production Management Technology*

Alternate Living Resident Supervisor¹

Architectural Technology

Auto Body Repair and Painting* Automotive Service Excellence*

Automotive Technology*

Aviation Maintenance Technology*

Banking and Savings Association Management²

Banking, Finance and Credit¹ Behavioral Medical Assistant* Biomedical Electronics Technology*

Bread and Pastry Arts¹

Building Codes and Enforcement¹ **Building Construction Technology***

Construction Layout Construction Management

CAD Technician¹

CAM*

Cardiac Exercise Technology² Certified Professional Secretary¹

Chemical Technology * **Bio-Tech Option** Chem-Tech Option Child and Youth Advocacy*

Child Development Civil Technology*

Materials Testing and Inspections

Project Inspector CNC Technician¹

Commercial Art*

Commercial Credit Management²

Criminal Justice Culinary Arts1

Data Processing - Computer Operator¹

Data Processing - Microcomputers in Business¹

Data Processing Technology

Dental Assisting* Dental Hygiene²

Dental Laboratory Technology*

Dietetic Technician²

Digital Electronics and Microprocessor Technology

Electronics Servicing* **Electronics Technology**

Executive Secretarial Development Facilities Operation and Engineering*

Fashion Design

Fashion Merchandising² Financial Management² Fire Science Technology

Floral Design*

Food Manufacturing Technology*

Food Service Management

Foster Care*

General Office Assistant¹

Gerontology* Graphic Arts* Graphic Design* **Group Home Care*** Habilitation Aide1 Heating Service¹ Horticulture

Hotel/Motel Management* Human Services Technology*

^{*}These programs are offered through cooperative agreements with other community colleges.

¹Certificate program only

²Associate degree program only

Career Programs (continued)

Industrial and Retail Security¹

Industrial Sales Management and Development¹

Industrial Building Construction¹

Industrial Electrician¹
Industrial Supervision*

Industrial Welder¹

Industrial Work Measurement*

Interior Design²
Interpreter Training

Investment Economics and Analysis*

Journalism²

Juvenile Corrections * Legal Secretary

Legal Technology²

Library Technical Assistant*
Machine Apprenticeship*

Machine Technology Apprenticeship*
Machine Tool, Career Advanced Program*

Machine Tool Operation*
Machine Tool Technology*

Machinist1

Maintenance Machinist¹
Marketing/Management
Material Management
Mechanical Drafting¹

Mechanical Engineering Technology:
Automated Manufacturing Option²
Mechanical Engineering Option²
Mechanical Maintenance Repair*

Modia

Medical/Dental Secretary

Medical Laboratory Technology*2

Medical Office Assistant

Medical Record Technology*
Medical Transcriptionist¹

Mental Health Generalist*

Moldmaker1

Nuclear Medicine*

Nursing

Operating Room Technician¹

Park and Grounds Operation Management

Personal Banking Pharmacy Technician¹

Photography*

Physical Therapy Assistant*

Plastics*

Plastics Processing and Fabricating* Production Engineering Technician¹

Production Welding¹

Radiography*2

Radiologic Technology*

Real Estate

Refrigeration and Air Conditioning

Refrigeration Service¹

Residential Comfort Systems¹

Respiratory Care*
Retail Merchandising¹
Substance Abuse *

Supermarket Management*

Supervisory and Administrative Management

Technical Communications*

Tool and Moldmaker¹

Transportation and Traffic Management*

Travel and Transportation*

Water/Wastewater*1

Welding*

Word Processing Operator¹

Continuing Education Programs

The programs offered in Continuing Education and Program Services are an integral part of the Harper College comprehensive educational effort. They are designed to serve as lifelong learning opportunities. Programs are aimed at meeting the educational, cultural and training needs of individuals, business and industry, municipalities, professional and occupational groups. The wide range of offerings covers management training, technical training, psychological and health education needs, as well as fine arts, industrial arts, home economics, and a variety of academic courses.

^{*}These programs are offered through cooperative agreements with other community colleges.

^{&#}x27;Certificate program only

²Associate degree program only

Disciplines and Programs by Division

Business and Social Science

Accounting and Business Law

Anthropology

Banking, Finance and Credit

Data Processing

Economics

Education

Food Service Management

Geography

History

Journalism

Legal Technology

Management

Marketing

Material Management

Political Science

Psychology

Real Estate

Secretarial Science

Sociology

Liberal Arts

Art

Enalish

Fashion Design

Fine Arts

French

German

Humanities

Interior Design

Literature

Music

Philosophy

Spanish

Speech

Life Science and Human Services

Biology

Child Development

Criminal Justice

Dental Hygiene

Dietetic Technician

Habilitation Aide

Human Services

Nursing

Operating Room Technician

Park and Grounds

Management/Horticulture

. Pharmacy Technician

Continuing Education Programs

Allied Health

Horticulture

Nursing

Senior Citizens

Technology, Mathematics and Physical Science

Architectural Technology

Astronomy

Building Codes and Enforcement

CAD/CAM Center

Chemistry

Digital Electronics and Microprocessor Technology

Electronics Technology

Engineering

Fire Science Technology

Geology

Mathematics and Computer Science

Mechanical Engineering Technology

Numerical Control

Physical Science

Physics

Refrigeration and Air Conditioning

Physical Education, Athletics and Recreation

Cardiac Exercise Technology

Health Education

Physical Education

Recreation

Continuing Education Classes

Special Programs and Services

Adult Educational Development

Disabled Student Services

English as a Second Language

Interpreter Training Program

Linguistics

Sign Language

Women's Program

Continuing Education and Program Services

Center for Office and Administrative Services

Center for Real Estate Education

Center for Small Business Education

Community Development Education Center

Community Program

Extension Program

Institute for Management Development

Material and Business Management Center

Northwest Cardiac Rehabilitation Center

Northwest Training Center for Vocational,

Technical and Professional Skills

Learning Assistance Center

Communications Skills

English (Developmental)

Learning Skills (Practical Psychology)

Reading

Student Development

Humanistic Psychology Career Development **Students**

Facts about Harper Students

Did you know that . . .

- The average age of Harper students is 32?
- Sixty-three percent of the students are women?
- Sixty-two percent of degree credit Harper students work full time while attending Harper, many of them in semi-professional or technical positions?
- Eleven percent of Harper's degree credit students have a bachelor's degree or higher; in continuing education, 45 percent have already achieved a bachelor's degree or higher?
- Schaumburg township shows the highest percentage of population enrolled in degree credit programs at Harper?
- Sixty-two percent of Harper's career students become employed full time upon leaving Harper?
- Eventually 82 percent of Harper's baccalaureate oriented alumni will transfer to another college and 69 percent will achieve a bachelor's degree?
- More than one out of every three full-time students will complete an associate degree at Harper?
- The average income of degree credit students who are independent is about \$27,300, the average income of parents of dependent students is \$57,200, and the average income of continuing education students is \$44,400?
- Sixty-six percent of the jobs career alumni hold are closely related to their major field at Harper?
- Approximately two-thirds of Harper career alumni are working within the district, and only 3½ percent are working close to the Chicago Loop?
- More than two-thirds of Harper's degree credit students are part-time students?
- About 44 percent of career graduates are regularly supervising other employees six years after leaving Harper?
- More than half of the students are persuaded to attend Harper by three principal factors? These are recommendations of friends and relatives; ability to enroll in a specific course or program desired; and Harper's convenience.
- Alumni who transfer to another college rate 13 aspects of Harper better than the college they are now attending, and only five areas of their new college better than Harper?

Harper Student Profile

	1984	1985	1986	1987	1988
Percent Distribution by Program					
Baccalaureate	35.6	39.0	34.8	36.9	38.3
Occupational/Vocational	28.4	27.1	24.4	22.6	21.8
General Studies	13.8	11.8	10.8	9.1	8.4
GED and ESL	6.4	5.8	9.4	10.1	10.2
Credit Free	15.8	16.3	20.6	21.3	21.3
Percent Distribution by Sex					
Male	40.2	40.4	38.3	36.9	37.2
Female	59.8	59.6	61.7	63.1	62.8
Percent Distribution by Classload					
Full-time	19.6	20.2	17.9	18.5	19.2
Part-time	80.4	79.8	82.1	81.5	80.8
Percent Distribution by Age					
19 and below	20.4	20.6	17.6	18.7	19.3
20-21	11.5	10.9	9.5	9.6	10.0
22-25	15.7	14.8	14.4	15.5	14.2
26-35	24.8	24.9	26.2	26.3	26.2
36-45	15.6	15.7	17.0	16.0	14.9
46-55	6.8	7.6	8.7	7.6	7.3
Over 55	5.2	5.5	6.6	6.3	8.1

^{*}Includes all credit and non-credit students

Harper Degree Credit Profile

	1984	1985	1986	1987
Percent with Bachelor's Degree or Higher Prior to Enrolling at Harper	11.5	11.7	11.8	10.9
Percent Employed Full Time	58.9	64.5	65.7	62.6
Percent Employed as Manager, Executive, or Professional	8.0	13.1	12.6	10.4

Enrollment

Comparison of 1986, 1987 and 1988 Fall Enrollments by Division

Division or Organizational Unit	Full-Time Equivalent (FTE) ¹		
•	1986	1987	1988
Business and Social Science	2647.1	2615.2	2695.7
Technology, Math and Physical Science	1354.6	1390.5	1414.2
Learning Assistance Center	274.4	264.6	328.2
Liberal Arts	1577.3	1653.5	1720.3
Life Science and Human Services	768.3	780.9	780.0
Physical Education, Athletics and Recreation	233.1	265.2	307.3
Special Programs & Services (includes Women's Program)	524.9	563.8	650.7
Student Development	39.7	46.9	47.0
Continuing Education, High School Cooperatives, University Extension	435.6	529.7	499.1
Totals	7855.0	8110.3	8442.5

Student-Faculty Ratio

Fall Credit F7	ΓE Students	FTE Faculty	Ratio
1984	7904	374.2	22.1
1985	7215	335.6	21.5
1986	7235	352.0	20.6
1987	7522	443.3	16.9
1988	7840	495.1	15.8

Transfer and Career Program Enrollment by Divisions

	Transfer (FTE)			Career (FTE)		
	Fall 1986	Fall 1987	Fall 1988	Fall 1986	Fall 1987	Fall 1988
Business and Social Science	1728.5	1801.3	1850.2	918.6	813.9	845.5
Technology, Math and	927.4	984.2	1002.1	292.8	273.9	257.6
Physical Science						
Learning Assistance Center	144.4	119.6	133.4	0	0	0
Liberal Arts	1459.0	1521.4	1588.6	126.9	132.1	131.7
Life Science and Human Services	273.0	361.2	367.3	392.9	377.7	377.8
Physical Education, Athletics and Recreation	101.7	107.8	122.0	12.2	11.6	12.1
Special Programs & Services	0	0	4.0	48.6	66.6	86.9
Continuing Education	0	0	0	50.7	63.2	50.2

¹Full-Time Equivalent (FTE) is the number of 15-credit hour loads represented by the total number of credit hours for which students are enrolled.

Student Clubs and Organizations

Student clubs and organizations operate under the auspices of the Student Activities Office to serve the special needs and interests of the students. Among the recognized clubs and organizations on campus are:

Association of Legal Students

Astronomy Club

Biological Society

Brothers and Sisters in Christ

Cheerleaders

College Bowl

Collegiate Illinois Association of the Deaf

Data Processing Club

Food Service Club

Future Secretaries Association

Geology Club

Harbinger, Student Newspaper

Harper Theatre

Harper's Bizarre (Fashion Design)

International Students Club

Literature Club

Newman Association

Operating Room Technicians Club

Phi Theta Kappa (Honorary Scholastic Society)

Political Science Club

Point of View literary magazine

Pom Pon Squad

Program Board

Psychology Club

Rhythm & Moves Dance Company

Science Fiction Club

Speech Team

Spread Eagle Ski Club

Student Nurses Club

Student Senate

WHCM Radio

Young Corporate Achievers

College Finances

Funding for Harper

Harper College operating revenue comes from three major sources: student tuition, local taxes and state apportionment.

Student Tuition

The Board of Trustees annually establishes tuition for credit courses which is limited by law to one-third of the per capita cost. The current resident tuition is \$30.00 per semester hour, effective with spring semester, 1989.

Tuition and fees for courses of a non-credit nature (courses which do not lead to a state-approved degree or certificate) cover the cost of instruction. No state or local tax monies are used to support these courses.

For 1988-89, tuition revenue is expected to be \$6,737,330 which represents 20.66 percent of Harper College's operating fund income.

Local Taxes

All real estate property tax in the State of Illinois is used as the basis by which local educational institutions, under the authority of the law, determine the amount of tax revenue that can be made available to them. The tax rate is based on a percentage of the College district's equalized assessed valuation.

For 1988-89, the anticipated revenue from local taxes is \$16,491,397 which represents 50.58 percent of Harper College's total operating fund income.

State Apportionment

The state funding formula is the method used to channel state money to the individual schools. The formula is cost-based and the money is distributed on the basis of enrolled students. The formula determines how much is needed to operate all the colleges for a year. The resource requirements are determined by using the actual enrollment from the prior two years, the unit cost (how much it cost per student two years past), and an adjustment for inflation in the areas of salaries, utilities, library materials and general costs plus other identified special needs. Then all local tax revenue is subtracted, and the state apportionment is supposed to be the amount remaining.

The bulk of this money is distributed through credit hour grants in seven instructional categories: Baccalaureate, Business, Technical Health, Remedial, and Adult Basic Education/General Studies. The College also receives money for grants to fund programs for disadvantaged students on a credit hour basis.

For 1988-89, state apportionment totals \$5,838,749 which represents 17.91 percent of the College's total operating fund income.

Others

In addition to these major sources, Harper College obtains some revenue from student fees, chargebacks, interest on investments, sales and service fees, various federal and state grants, and corporate tax.

For 1988-89, the total revenue from these sources is \$2,396,018 which represents 7.35 percent of the College's total income.

Harper College Budget

The Budget Process

The budget is more than a statistical tabulation of numbers that show anticipated revenue and expenditures. It is the financial interpretation of the ongoing educational program for one year beginning July 1 and ending June 30.

Budget planning is a continuous process designed to culminate in the development of a budget that accurately expresses the district's educational program for one year.

Evaluation of the budget at the end of a fiscal year must include an appraisal of the educational program and the total operation of the College.

Budget Philosophy

One of the cornerstones of William Rainey Harper College's philosophy is the commitment to involve faculty and students in the development and operation of the College. The sharing of authority requires a commensurate sharing of responsibility by the individuals or groups involved. The advisory role of the faculty and students is limited only by the ability of these groups to analyze problems and present recommendations to the faculty, administration, and Board of Trustees. The basis for this philosophy is the belief that the democratic process will ensure that Harper College continues to evolve as one of the outstanding community colleges in higher education.

Based upon this institutional philosophy, a budget philosophy has been developed that involves the faculty, administration, and cost center managers in the budget formulation and assigns responsibility to those who share in the authority to implement the budget. The following guidelines have been established:

- 1. The final authority for the adoption of the budget rests with the Board of Trustees and is based upon the recommendation of the President.
- 2. The President, in consultation with the three vice presidents, is responsible for balancing expenditures for programs within the framework of the budget based on overall institutional goals.
- 3. The Vice President of Administrative Services is responsible for the formulation, operation, and control of the adopted budget.
- 4. In order to obtain faculty and cost center manager involvement, the budget has been decentralized along organizational lines. A decentralized budget places responsibility at the operational level for budgetary planning. A given cost center manager is in the best position to set priorities for efficient operation based upon operating experience. As the budget formulation progresses and reductions are made collectively by all concerned in order to balance the budget, each manager becomes familiar with the operation of all cost centers that in total make up the budget. The result is a budget that faculty and cost center managers have agreed upon, can understand and therefore can support. Thus, budget formulation proceeds along organizational lines until it is legally adopted by the Board of Trustees.
- 5. While the business office is responsible for the overall control of the budget, individual cost centers are responsible for their estimates and subsequent expenditures. All expenditures initiated by individual cost centers must receive approval through organizational lines of authority.
- 6. All expenditures must conform to the policies of the Board of Trustees.

The Budget Cycle

The budgetary cycle consists of the evolution, implementation, and evaluation of the budget. This cycle can be outlined as follows:

- 1. Preparation A cost center function
- 2. Presentation An administrative function
- 3. Adoption and Authorization A Board of Trustees function
- 4. Administration and Implementation A cost center and administrative function
- 5. Evaluation A combined administrative and Board of Trustees function.

Budget Funds

For the purpose of carrying out the entire educational program of the College, the Board of Trustees, in accordance with the law, has established funds for operation. A fund may be defined simply as a sum of money segregated for the purpose of carrying on specific activities or attaining certain objectives. Each fund is a completely separate entity that must maintain its own financial integrity without permanent assistance from another fund.

The two most important funds in the budget are the Educational Fund and the Operations and Maintenance Fund. These two funds represent the Operating Funds for Harper College.

A. Educational Fund

The Educational Fund budget is the largest and most important operating budget for the College. This fund is established for the purpose of financing the cost of the academic and service programs. It finances the cost of instructional, administrative and professional salaries, supplies and equipment, library books, materials, maintenance of instructional and administrative equipment, and other costs pertaining to the educational program. This fund is currently limited to a local property tax rate of 17.5 cents per \$100 of equalized assessed valuation.

The major sources of revenue for this fund are local taxes, state apportionment and tuition and fees.

The expenditures for this fund are categorized according to the following function and object:

Function Object Salaries Instruction **Employee Benefits** Academic Support **Student Services Contractual Services Public Service** Materials and Supplies **General Administration** Meetings Expense **Fixed Charges** Institutional Support Capital Outlay Other **Provision for Contingency**

B. Operations and Maintenance Fund

The Operations and Maintenance Fund budget provides for the operation and maintenance of the physical plant. This fund is established for the purpose of maintaining and improving existing buildings and grounds as well as the fixtures and equipment which are a permanent part of the buildings and grounds. This fund is currently limited to a tax rate of 7.5 cents per \$100 of equalized assessed valuation.

The sources of revenue for this fund are local taxes and state apportionment.

The expenditures for this fund are categorized according to the following function and object:

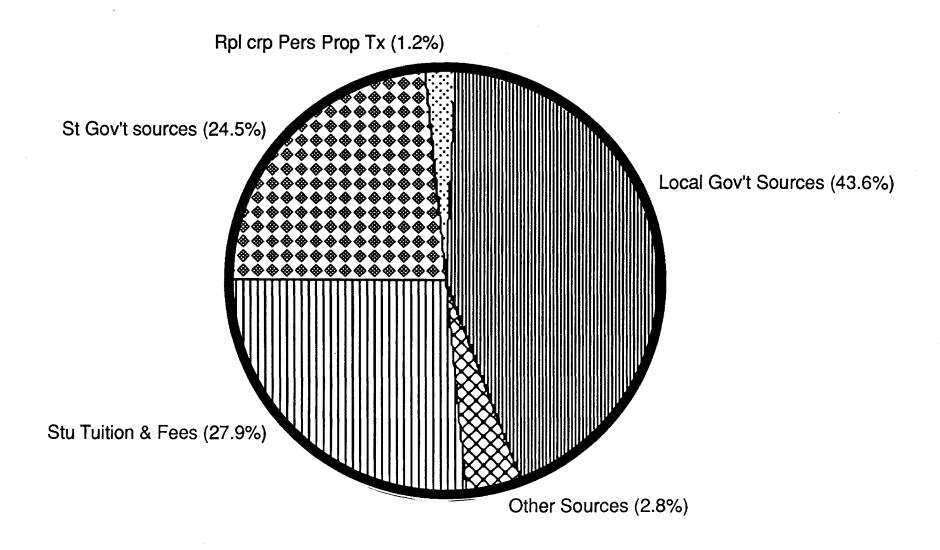
Function	Object
Maintenance	Salaries
Custodial	Employee Benefits
Roads and Grounds	Contractual Services
Public Safety	Materials and Supplies
Receiving and Transportation	Vehicle and Travel
Utility	Fixed Charges
Administration	Utilities
Institutional	Capital Outlay
	Other
	Contingency

C. Other existing budget funds at Harper College are as follows:

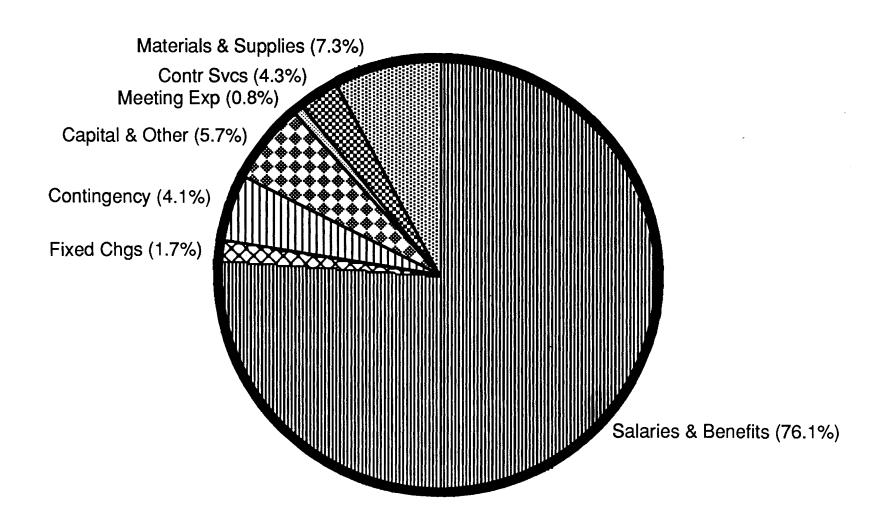
Audit Fund
Auxiliary Enterprises Fund
Bond and Interest Fund
Liability, Protection and Settlement Fund
Operations and Maintenance Fund (Restricted)
Restricted Purposes Fund
Trust and Agency Fund
Working Cash Fund

Educational Fund Budget - 1988-89

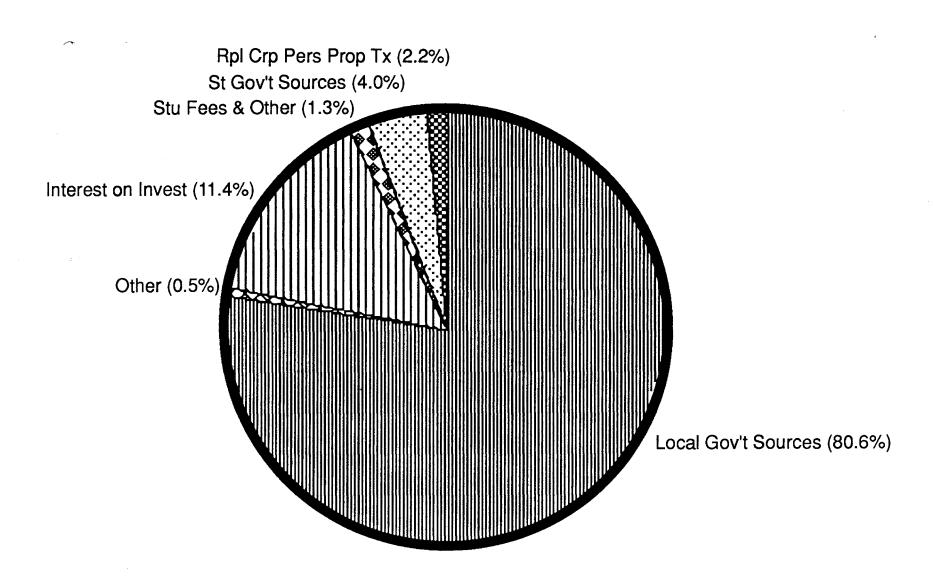
Estimated Revenues



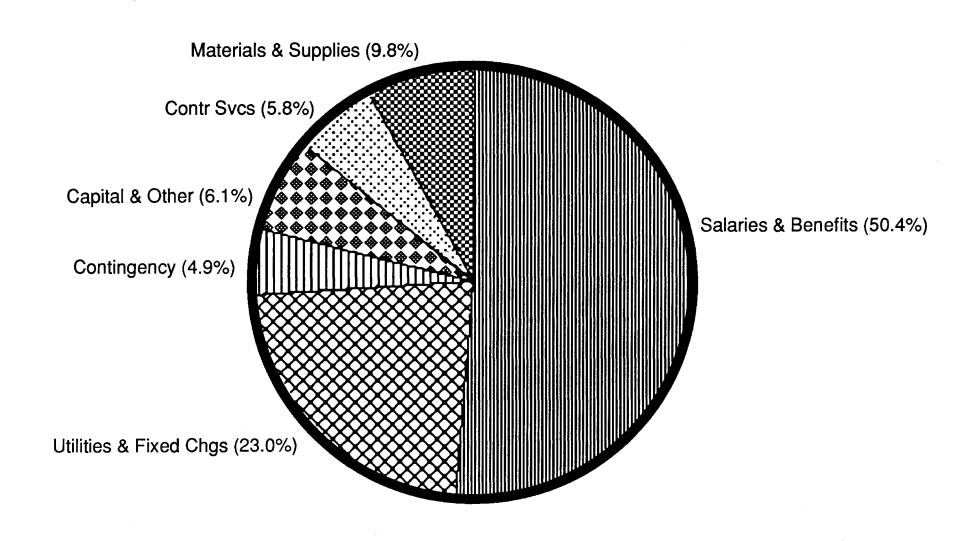
Educational Fund Budget - 1988-89 Expenditures



Operations and Maintenance Fund Budget - 1988-89 Estimated Revenue

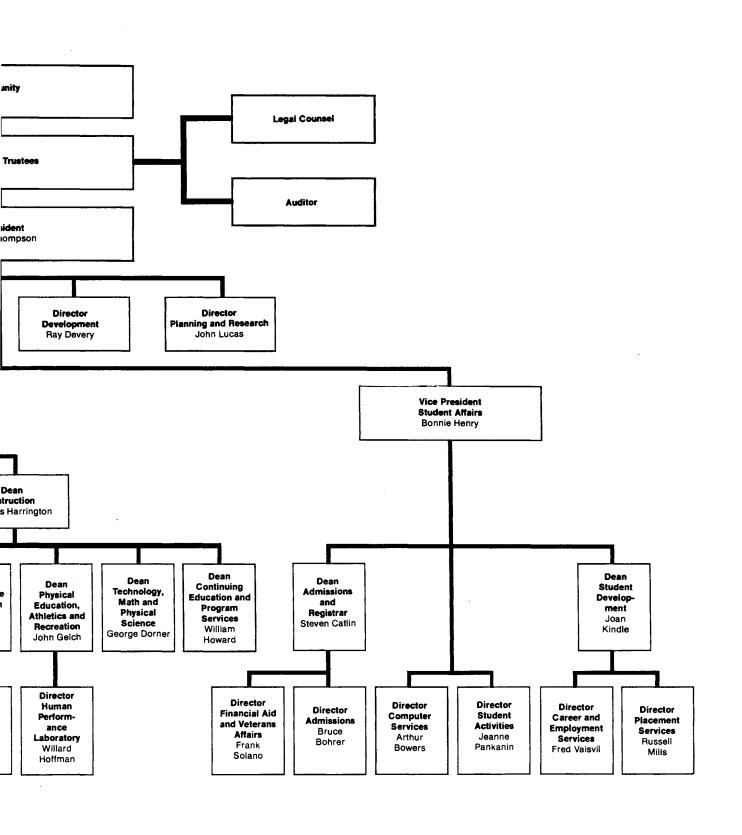


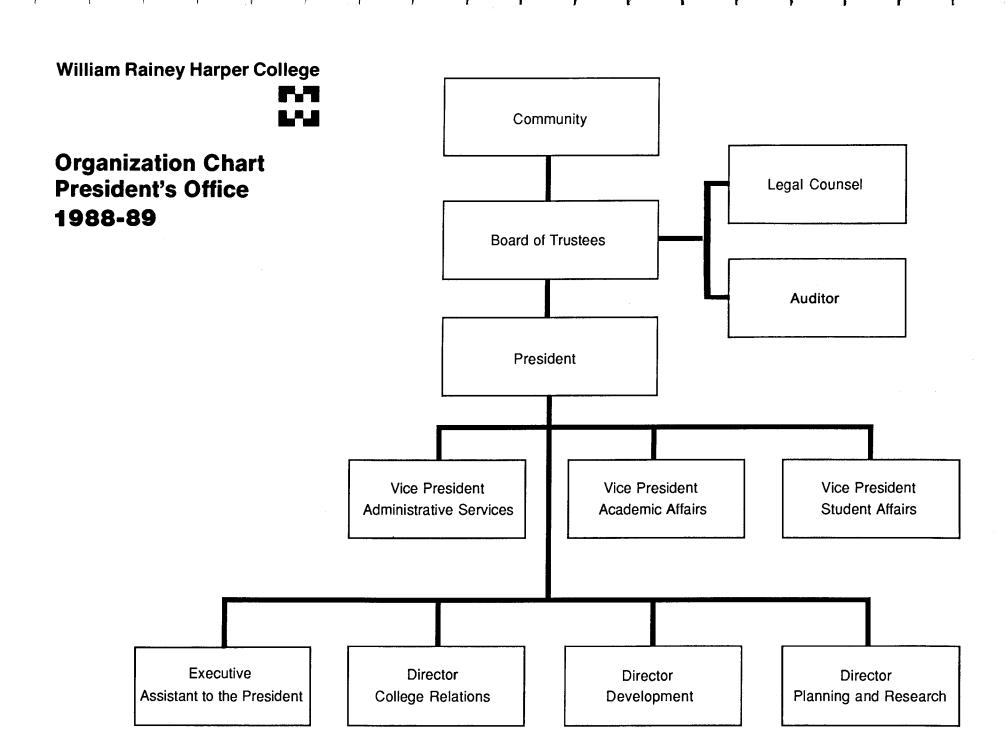
Operations and Maintenance Fund Budget - 1988-89 Expenditures

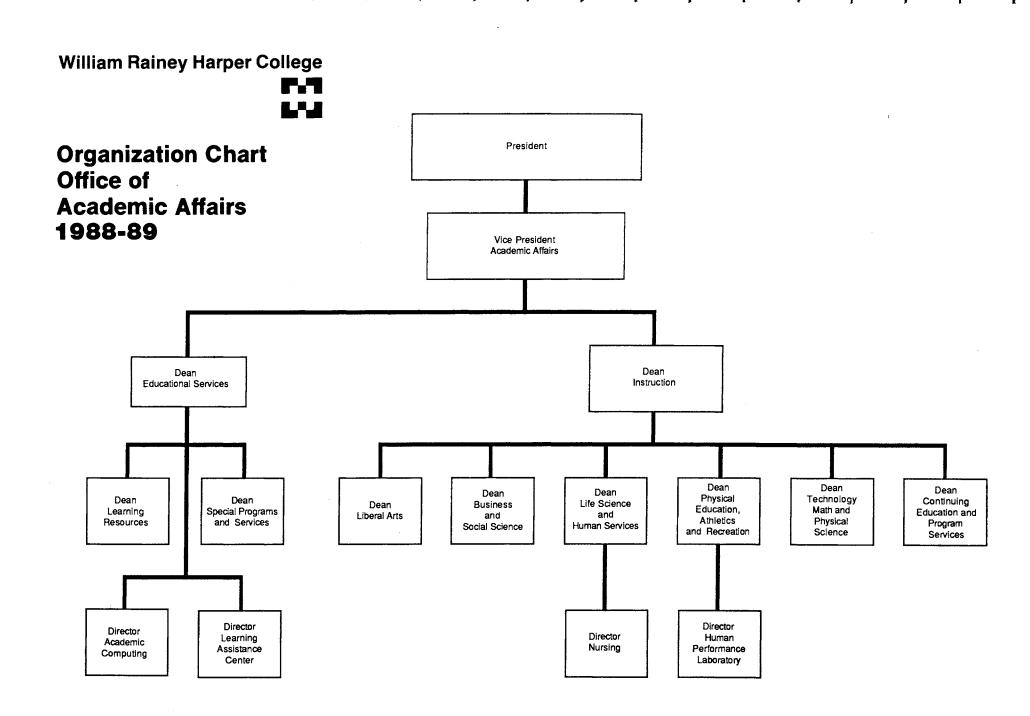


Organizational Structure and Staff

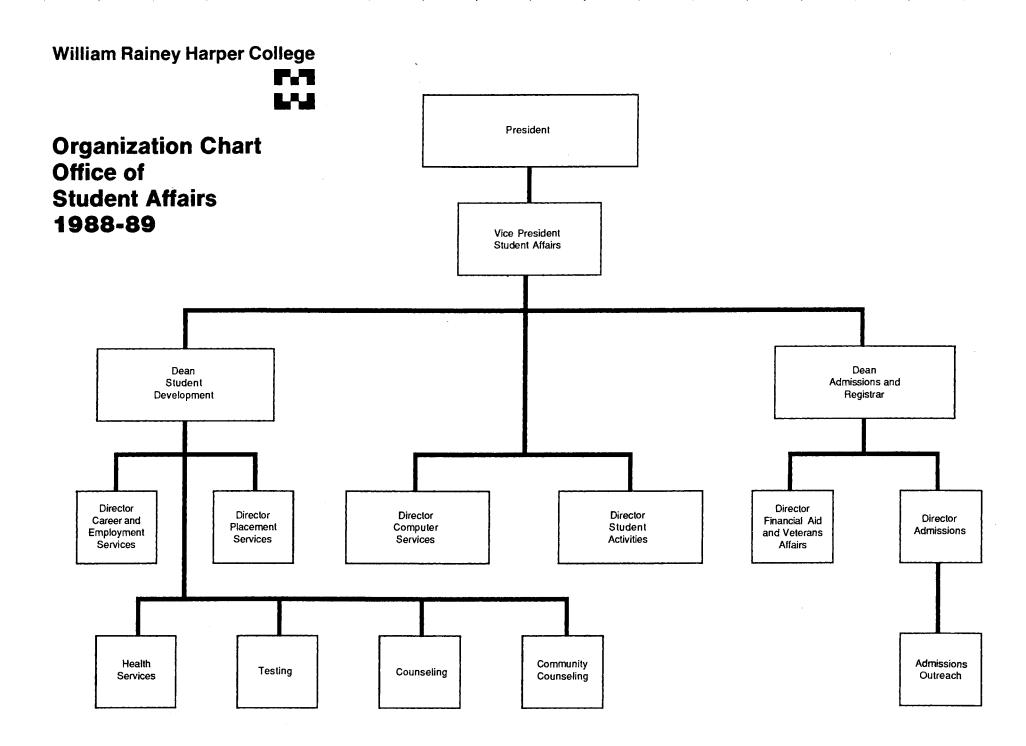
William Rainey Harper College **Administrative** Comm **Organizational Chart** 1988-89 Board o Paul T Director Executive College Relations int to the Pre Elaine Stoermer Felice Avila Vice President Vice President **Administrative Services Academic Affairs** Vernon Manke **David Williams** Dean **Business Services Educational Services** and Finance George Voegel Charl Victor Berner Dean Dean Dean Dean Business Special Life Scien Learning and Social Programs Liberal and Huma Resources and Services Science Center Services Elizabeth Martin Ryan Thomas Al Dunikoski Patricia McKay Johnson Bourke Director Director Director Academic Nursing Learning Director Physical Judith Computing Personnei **Assistance** Plant Larry Bielawa Larry Center Don DeBiase Haffner Lee Vogel







William Rainey Harper College **Organization Chart Office of** President **Administrative Services** 1988-89 Vice President **Administrative Services** Dean **Business** Services & Finance Director Director Physical Plant Personnel Operations and Maintenance **Public Safety** Bookstore **Purchasing** Accounting Bursar Food Service



General Administration

Paul N. Thompson, President
David L. Williams, Vice President of Academic Affairs
Vernon F. Manke, Vice President of Administrative Services
Bonnie Henry, Vice President of Student Affairs
Felice P. Avila, Executive Assistant to the President
Raymond F. Devery, Director of Development
John A. Lucas, Director of Planning and Research
Elaine N. Stoermer, Director of College Relations

Academic Affairs

Charles T. Harrington, Dean of Instruction
George H. Voegel, Dean of Educational Services
Patricia G. Bourke, Dean of Life Science and Human Services
George Dorner, Dean of Technology, Mathematics, and Physical Science
Alfred A. Dunikoski, Dean of Learning Resources
John A. Gelch, Dean of Physical Education, Athletics and Recreation
William R. Howard, Dean of Continuing Education and Program Services
Thomas Johnson, Dean of Business and Social Science
Elizabeth McKay, Dean of Special Programs and Services
Martin J. Ryan, Dean of Liberal Arts
Judith Dincher, Director of Nursing
Willard Hoffman, Director of Human Performance Laboratory
Lawrence Haffner, Director of Academic Computing
Lee Vogel, Director of Learning Assistance Center

Administrative Services

Victor E. Berner, Dean of Business Services and Finance Larry M. Bielawa, Director of Personnel Donald De Biase, Director of Physical Plant

Student Affairs

Steven J. Catlin, Dean of Admissions and Registrar
Joan Kindle, Dean of Student Development
Bruce Bohrer, Director of Admissions
Arthur L. Bowers, Director of Computer Services
Russell S. Mills, Director of Placement Services
Jeanne A. Pankanin, Director of Student Activities
Frank J. Solano, Director of Financial Aid and Veterans Affairs
Fred A. Vaisvil, Director of Career and Employment Services

Number of Employees

Administrators	33
Full-time Faculty	191
Full-time Staff	297
Part-time Faculty	728
Part-time Staff	123
Total	1,372

Harper College Staff Organizations

Faculty Senate

President, Phil Stewart
Vice President, Roger Mussell
Secretary, Gerald Mellenthin
Treasurer, William Jedlicka
Grievance Chairperson, George Evans
Senators at Large: Virginia Bender
Frances Brantley
Paul Holdaway
Barbara Radebaugh
Michael Vijuk

Classified Employee Council

Chairperson, Bill Neumann
Vice Chairperson, Kathy Setser
Secretary, Jean Hoffman
Representatives: Betty Cords
Robert Huffstutler
Bobbye Levine

Bobbye Levine Mary Polniaszek Linda Pones Lesly Stambaugh

Faculty Fall 1988

Number of Faculty by Division

	Courses	Full-Time Faculty	Full-Time Equivalent Part-Time Faculty
Business and Social Science	268	46	117.9
Learning Assistance Center	7	4	11.2
Liberal Arts	148	41	43.5
Continuing Education and Program Services			33.0
Learning Resources Center		6	2.8
Life Science and Human Services	68	31	21.1
Physical Education, Athletics and Recreation	37	6	4.8
Special Programs and Services	76	8	28.9
Student Development	2	15	4.7
Technology, Mathematics and Physical Science	144	_34_	36.2
Total	750	191	304.1

Degrees of Full-Time Faculty by Division

Division	Master's Degree	Doctorate
Business and Social Science	33	8
Learning Assistance Center	4	
Liberal Arts	25	14
Library Services	6	
Life Science and Human Services	25	3
Physical Education, Athletics and Recreation	6	
Student Development	10	5
Technology, Mathematics and Physical Science	27	6
Special Programs and Services	8	1

Services and Facilities

Service and Information Directory

College Hours

Business Hours: Offices are open for business Monday through Friday from 8:00 to 4:30 pm. The Registrar's and Business Offices are open from 8:00 am until 9:00 pm Monday through Thursday, from 8:00 am until 4:30 pm on Friday and from 9:00 am until 12:00 noon on Saturday. Operating hours may differ during summer and vacation periods.

Class Hours: Classes are scheduled Monday through Friday from 7:00 am until 11:00 pm and on Saturday from 7:00 am until 1:30 pm. The campus is closed on Saturday afternoon and Sunday.

Academic Regulations

Dean of Instruction D129, extension 2290

Admissions/Applications

Admissions Office C101, extension 2506

Affirmative Action

Personnel Specialist A319, extension 2216, 2217

Box Office

J137, extension 2547, 2549

Career/Life Planning Center

A347, extension 2220

CAD/CAM Center

H209a, extension 2296 397-1640

Cardiac Rehabilitation

Northwest Cardiac Rehabilitation Center M215, extension 2486

Cashier

Business Office A214, extension 2439, 2497, 2478

Center for New Students

F132, extension 2208

Child Care Service, Child Learning Center

1131, extension 2262 (office I129)

College Newspaper Harbinger

A367, extension 2460, 2461

Continuing Education Non-Credit Offerings

CE Admissions

C101, extension 2410, 2412, 2301

Counseling

Student Development Faculty in Student Development Centers A347, I117, and D142, and Health Services, A362, extension 2340

Credits or Graduation Requirements

Registrar's Office A213, extension 2505 & Student Development Faculty

Disabled Student Services

D119, extension 2266

Dropping and Adding Courses

Student Development Faculty in Student Development Centers, A347, I117 and D142 Registrar's Office A213, extension 2500

Educational Foundation

Ray Devery, Executive Director A323b, extension 2490

Employment

Personnel Department A322, extension 2216

Faculty Senate

A152, extension 2960

Full- or Part-Time Work

Harper Placement Office A347, extension 2720

Friends of Harper

College Relations Office A312, extension 2230

Grade Reports

Registrar's Office A213, extension 2502

Grants

Ray Devery, Director of Development A323b, extension 2490

Health Services

A362, extension 2340

Hearing Impaired Program Support Services

D119, Voice — extension 2267 TTY-397-7600

Service and Information Directory (continued)

Insurance

Personnel Department A320, extension 2216, 2217

Intercollegiate Athletics

Coordinator, Men's Athletics M215, extension 2466, 2467 Coordinator, Women's Athletics M214, extension 2466, 2467

Learning Assistance Center

F119, extension 2715

Library

Library Chairperson F215, extension 2585

Intramurals

Coordinator of Intramurals M222, extension 2466, 2467

Lost and Found Items

Public Safety Office B101, extension 2330, 2491

Northeast Center

1375 South Wolf Road Prospect Heights, IL 60070 537-8660

Parking and Public Safety

Public Safety Office
B101, Non-Emergency, extension 2330
Emergency only, extension 2211
Medical Parking Permits, Health Services
A362, extension 2340

Payroli

Business Office A201, extension 2228

Permission to Carry More than 18 Hours

Dean of Instruction/Dean of Admissions and Registrar D129, extension 2290 or Registrar's Office, A212, extension 2304

Placement Office

A347, extension 2720

Program Board

Student Activities Office A336, extension 2274, 2242

Purchasing

Business Office A217, extension 2222, 2205

Scholarships, Loans or Other Financial Aids

Financial Aid Office A364, extension 2248, 2249

Section 504 of the Special Services Rehabilitation Act of 1973

Dean of Special Programs and Services F130, extension 2261

Student Activities Registration and Activities Calendar

Student Activities Office A336, extension 2243

Student Activity Cards

Business Office A214, extension 2439, 2497

Student Clubs and Organizations

Student Activities Office A336, extension 2242

Student Complaints/Grievances

Vice President of Student Affairs A317, extension 2360

Student Government

Student Senate Office A332, extension 2244 or Student Activities Office A336, extension 2243

Telecourses

1112, extension 2430, 2550

Testing Information

Assessment and Testing Center A148, extension 2541

Transcript of Your Credits

Registrar's Office A213, extension 2503

Transfer from Another College

Student Development Faculty or Registrar's Office A213, extension 2505

Service and Information Directory (Continued)

Transfer Scholarships

Financial Aid Office A364, extension 2248

Tuition and Fee Payment

Business Office A214, extension 2439, 2497, 2478

Tuition Refund Request

Registrar's Office A213, extension 2501 Medical Reasons, Health Services A362, extension 2340

Tutoring Service

F132, extension 2539

Veterans Affairs

A364, extension 2254, 2387

Vocation or Job Selection

Harper Career/Life Planning Center A347, extension 2220 Harper Placement Office A347, extension 2720 Student Development Faculty in Student Development Centers A347, I117 and D142

Withdrawal from College

Student Development Faculty in Student Development Centers A347, I117 and D142, and Registrar's Office A213, extension 2500 Medical Withdrawal, Health Services A362, extension 2340

Women's Program

P124, extension 2560

Word Processing

A147, extension 2442

Staffing and Services

Ofrice	Extension	Monday through Thursday	Friday	Saturday
Admissions/ Student Outreach	2206	8:00 am to 8:00 pm	8:00 am to 4:30 pm	9:00 am to 12:00 pm
Bookstore	2275	7:45 am to 7:00 pm	7:45 am to 4:30 pm	9:00 am to 12:00 pm
Box Office	2547	10:00 am to 7:00 pm	10:00 am to 4:30 pm	
Business Office	2439	8:00 am to 8:00 pm	8:00 am to 4:30 pm	9:00 am to 12:00 pm
BUS/SS Division	2311	8:00 am to 9:00 pm	8:00 am to 4:30 pm	8:00 am to 12:00 pm
CAD/CAM Center	2996	8:00 am to 4:30 pm	8:00 am to 4:30 pm	
Career Planning Center (Student Development — A)	2220	8:00 am to 8:00 pm (Monday-Wednesday)	8:00 am to 4:30 pm (Thursday-Friday)	
Child Learning Center	2262	7:15 am to 4:45 pm	7:15 am to 4:45 pm	
Community Counseling	2577	Evenings, by appointment		
CE/PS Division	2591 2592 2593	8:00 am to 9:00 pm	8:00 am to 9:00 pm	8:00 am to 1:00 pm
Dental Hygiene Clinic	2534	8:00 am to 5:00 pm	8:00 am to 5:00 pm	,
Disabled Student Services	2266	8:00 am to 4:30 pm	8:00 am to 4:30 pm	
English as a Second Language	2226	8:00 am to 9:00 pm	8:00 am to 4:30 pm	
Financial Aid Veterans	2248 2254	8:00 am to 8:00 pm	8:00 am to 4:30 pm	9:00 am to 12:00 pm (Alternate Saturdays)
Game Room		9:00 am to 9:00 pm	9:00 am to 1:00 pm	
General Education Development	2223	8:00 am to 8:30 pm	8:00 am to 4:30 pm	
Health Service	2340	8:00 am to 9:00 pm	8:00 am to 4:30 pm	
Information Booth	2292	7:30 am to 8:30 pm	7:30 am to 8:30 pm	
Institutional Research	2263	8:00 am to 10:00 pm	8:00 am to 10:00 pm	
Learning Assistance Center	2715	8:00 am to 4:30 pm	8:00 am to 4:30 pm	
Liberal Arts Division	2285	8:00 am to 8:00 pm	8:00 am to 4:30 pm	

Staffing and Services (continued)

Office	Extension	Monday through Thursday	Friday	Saturday
Library: Media Desk	2551	8:00 am to 10:00 pm	8:00 am to 4:30 pm	9:00 am to 3:30 pm Sunday: 1:00-5:00 pm
Print Circulation	2584	8:00 am to 10:00 pm	8:00 am to 4:30 pm	9:00 am to 3:30 pm Sunday: 1:00-5:00 pm
LS/HS Division	2523	7:30 am to 4:30 pm	7:30 am to 4:30 pm	
New Student Center (Student Development — F)	2208	8:00 am to 8:00 pm (Monday-Wednesday)	8:00 am to 4:30 pm (Thursday, Friday)	
Northeast Center	537-8660	8:00 am to 8:00 pm	8:00 am to 4:00 pm	
Nursing Lab	2538	9:00 am to 5:00 pm	9:00 am to 5:00 pm	9:00 am to1:00 pm
PEAR Division	2466	8:00 am to 8:15 pm	8:00 am to 4:30 pm	
Placement Office	2720	8:00 am to 8:00 pm (Monday-Wednesday)	8:00 am to 4:30 pm (Thursday, Friday)	
Registrar's Office	2502	8:00 am to 8:00 pm	8:00 am to 4:30 pm	9:00 am to 12:00 pm
Special Programs and Services	2204	8:00 am to 4:30 pm	8:00 am to 4:30 pm	
Student Activities	2242	8:00 am to 4:30 pm	8:00 am to 4:30 pm	
Student Development — D	2393	8:00 am to 4:30 pm	8:00 am to 4:30 pm	
Student Development — I	2522	8:00 am to 8:00 pm (Monday-Wednesday)	8:00 am to 4:30 pm (Thursday, Friday)	
T M/P S Division	2374	8:00 am to 8:00 pm	8:00 am to 4:30 pm	
Testing (By Appointment)	2541	8:00 am to 8:00 pm	8:00 am to 4:30 pm	Special Arrangements
Tutoring Center	2539	8:30 am to 9:00 pm	8:30 am to 4:30 pm	9:00 am to 2:00 pm

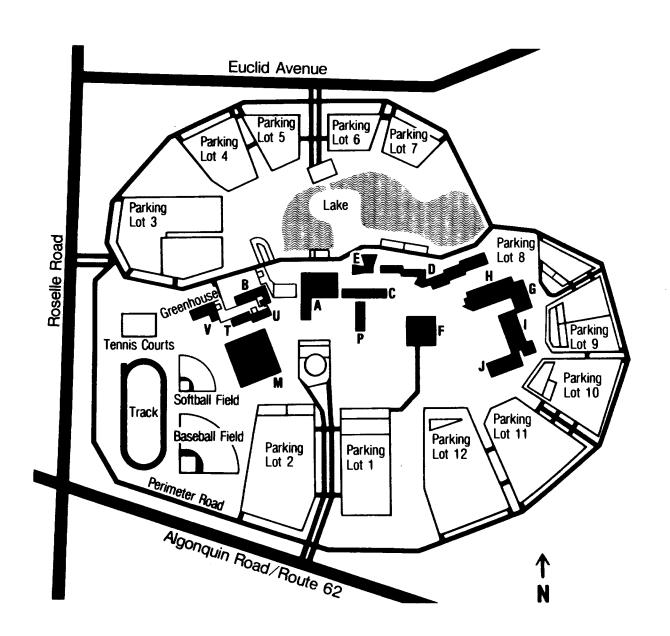
Campus Buildings

Capital funds for the College buildings were provided through a combination of General Assembly appropriations and local construction bond issues approved by the district voters in April of 1966. By 1969, 45 percent of the construction master plan was completed. Harper College opened its doors to 5,400 students at the Palatine campus in the fall of that year.

Subsequent buildings were constructed as state appropriations were made available. The physical education center (Building M) was funded through local bond issues approved in a 1975 referendum.

Buildings	Acceptance Dates	Values*	Gross Square Feet		
Α	1969	\$ 9,900,000	132,260		
В	1969	1,500,000	13,700		
(B Addition	accepted 1984)	356,000	9,200		
С	1969	1,800,000	23,900		
D	1969	10,430,450	118,130		
(D Addition accepted 1974; Academic Computing Center accepted 1985)					
Ε	1969	1,000,000	13,000		
F	1969	7,600,000	102,000		
G	1977	1,900,000	19,500		
н	1977	3,800,000	62,500		
1	1980	3,600,000	44,600		
J	1980	3,600,000	47,300		
M	1980	8,100,000	97,100		
Р	1974	1,800,000	26,800		
Т	1973	407,000	6,000		
U	1974	420,000	6,000		
V (Include two Gree	s 1975 enhouses)	375,000	12,000		
Total:	15 buildings	\$56,588,450	733,990		

^{*}Replacement cost estimate



William Rainey Harper College

Campus Directory

Building A, College Center Registrar Business Office Health Services Bookstore Board Room Assessment/Testing Career Center/Placement Financial Aid

Building B
Physical Plant
Division Office
Public Safety
Shipping and Receiving

Student Activities

Building C
Continuing Education
and Program Services
Division Office
Admissions
Art

Building D
Life Science and Human
Services Division Office
Dental Hygiene Clinic
Disabled Student Services
Student Development Center

Building E, Lecture-Demonstration Center

Building F, Learning
Resources Center
Special Programs and
Services Division Office
Learning Assistance Center
Liberal Arts Division Office
Library
Media Services
Center For New Students/
Orientation

Building G, Vocational Technology Shops and Laboratories Building H, Vocational Technology Shops and Laboratories Technology, Mathematics and Physical Sciences Division Office CAD/CAM Center

Building I, Business, Social Science, and Vocational Education Child Care Center Student Development Center

Building J, Business, Social Science, and Vocational Education Business and Social Science Division Office Theatre and Box Office

Building M. Physical

Education, Athletics, and Recreation Physical Education, Athletics, and Recreation Division Office Human Performance/Cardiac Rehab Labs

Building P
Music
Women's Center
Building T
Roads and Groun

Roads and Grounds Shop Park Management

Building U Art Studio

Building VPark Management
Greenhouse

Auxiliary Organizations

Harper College Educational Foundation

The Harper College Educational Foundation was established in 1973 as a non-profit organization to provide additional funding for the College. Its members are appointed by the Foundation Board, and the appointments are confirmed by the Harper College Board of Trustees. The Foundation works within the framework of goals approved by the elected Board of Trustees, which provides coordinating services for the Foundation.

The purpose of the Foundation is to support the educational mission of the College, specifically to:

- 1. Assist the College in providing broader educational opportunities for students, alumni, district residents and employers;
- 2. Acquire and administer additional assets for the College;
- 3. Encourage corporations, foundations and individuals to provide gifts, scholarships, grants or bequests of money or property;
- 4. Foster development of special instruction, research and cultural programs which cannot be funded through the operating budget of the College; and
- 5. Act in a fiduciary capacity to carry out any of the foregoing purposes.

1988-89 Harper College Educational Foundation Board of Directors

Officers:

John A. Hug, President Partner Peat, Marwick, Main and Company

Donald E. Wilson, Vice President Retired, Vice President-Finance Square D Company

Dr. Paul N. Thompson, Vice President President Harper College

Raymond F. Devery, Secretary and Executive Director Harper College Educational Foundation

Robert W. Rogers, Treasurer General Manager Hewlett-Packard

Norval B. Stephens, Jr., Past Director Liaison President Norval Stephens

Michael I. Miller, Trustee Liaison Vice President and Chief Financial Officer Wozniak Industries, Inc.

Harper College Educational Foundation (continued)

Members:

Don Barrington
Director, Human Resource Development
Northrop Corporation

Daniel E. Bauman President and Editor The Daily Herald

David J. Berger President Berger Enterprises, Inc.

Kenneth J. Easton Partner Easton & Associates

Sally Fairweather

Thomas J. Godfrey
Partner
Hoogendorn, Talbott, Davids and Godfrey

James E. Goodwin Senior Vice President/Services Planning United Airlines, Inc.

Clarine C. Hall Village President Winnetka

Robert L. Hanson Retired, Vice President Acco International, Inc.

R. James Harring Retired Corporate Vice President Motorola, Inc.

Robin M. Hoffer, D.D.S. General Dentist

William J. Kern, Jr.
Senior Vice President, Operations
Pepper Construction Company

Robert A. Leibold President-Business Insurance Allstate Insurance Company

Ralph T. Lidge, M.D. Orthopaedic Surgeon

Gerald J. McConnell President Multigraphics

R. Scott Reining Senior Vice President Northern Trust Bank/O'Hare N.A.

Jerry Roseland
Vice President and Director
of Corporate Financial
Planning
Motorola, Inc.

William E. Simpson Secretary-Treasurer 645 Electronics Distributors Corporation

John R. Sternberg Pastor St. Peter Lutheran Church

T. Stephen Thompson President Amersham Corporation

Dan T. Thomson President Cooper Lighting

Friends of Harper

The Friends of Harper is a non-profit support organization which conducts various projects to increase awareness of the College in the community. Membership is open to any individual or group interested in furthering the mission of Harper College. Members also apprise College personnel of concerns and suggestions from residents in the 23 communities served by the College.

The organization is governed by a board of directors elected from the membership to represent each township in the College district. The Harper College Board of Trustees provides coordinating services for the Friends of Harper organization.

1988-89 Friends of Harper Board of Directors

Officers:

Sam Oliver, President Barrington

Judy Kating, Vice President Rolling Meadows

Nancy Murtaugh, Secretary Inverness

Pat McHale, Treasurer Elk Grove Village

Directors:

Donna Joy Women's Program Representative Mount Prospect

Florence Sorokin Senior Citizen Representative Palatine

Florence Vogel Alumni Representative Arlington Heights

Sarah Born, Arlington Heights

Amy Fremgen, Inverness

Sam Lissner, Elk Grove

Eleanor Sweet, Barrington

Joyce Paul Weltzein, Schaumburg

Susanna Orzech Liaison, Board of Trustees

Rev. John Sternberg Liaison, Educational Foundation

Dr. Paul N. Thompson President, Harper College

Elaine Stoermer Director of College Relations Harper College